

Enquiries: Direct Telephone: 1800 141 612 Email:

Wednesday, 14 April 202

Your Reference: Medical Power of Attorney Adj Professor, Dr Brett Davies brett@legalconsolidated.com

Build this legal document at

https://www.legalconsolidated.com.au/

medical-power-of-attorney-intro/ -

telephone us, we can help you

complete the questions.

Dear Steven,

Australia

Steven Galanos

3 Walnut Drive Elanora QLD 4221

Adj Professor, Dr Brett Davies - Partner

## Enduring Power of Attorney

Thank you for instructing us to prepare the attached Enduring Power of Attorney restricted to 'personal/health matters' (QLD Medical Power of Attorney). It is only valid in the State of Queensland.

## How to print your document

When you are satisfied that the document is according to your instructions please:

- Download the PDF (Don't print directly from the browser.)
- 2. Print the PDF Printer settings: A4 paper

100% scale (turn off 'fit to page')

- Print single sided (NOT duplex).
- Once signed keep this covering letter with the document (However, do not staple the covering letter to the document.)

## Free and ongoing advice for your attorney

The advantages of having our law firm prepare your QLD Financial POA:

- Included in the cost of your POA, is free advice for your attorney. They are not alone. Our law firm forever and as often as needed, helps your attorneys and shows them how to use the POA. We give you and your family ongoing support.
- 2. When a parent loses mental capacity, the children are welcome to telephone us for help and assurance. There is no additional cost.
- Many homemade POAs are incorrect. Sadly, it is only after they are needed does this become apparent. Your POA is protected by our law firm's professional indemnity insurance.
- 4. There is information on how to use the document in this covering letter. (Keep this letter with the POA after you sign the POA.)
- Finally, there are unlimited updates on the POA. The POA can be updated as often as you wish for free.

National Law Firm

Head Office 39 Stirling Highway Nedlands WA 6009

T: 1800 141 612

legalconsolidated.com.au



## Medical POAs and Financial Matters POAs - look identical

In Queensland you can put both the 'personal/health' and 'financial' POA in the same document. Only one tick is all that is required. However, do not do this.

It is legally better to have a separate Medical POA and a separate Financial POA. This is because:

- There is ambiguity as to whether you can have two QLD POAs. However, there is no ambiguity as to having one for medical purposes, and another for financial purposes.
- When a doctor or nursing home reads your QLD Medical POA, there is no reason for them to know who holds your financial POA. Privacy and information are protected.
- Similarly, when you hand over a QLD POA dealing with only 'financial matters' to a government department, they do not find out who holds your QLD Medical POA.
- 4. Finally, there have been occasions where a nursing home has seen fit to keep the original QLD Medical POA. Sometimes, as well as refusing to hand it back, it has been lost. Because you have two POAs, you have kept the financial POA out of the clutches of the nursing home and medical facility.

If the person witnessing your POA has a different view, they can telephone me personally. My after-hours number is 0477 796 959.

## Couples Package

For a Couples Package, on our website, you can build all your estate planning documents at the same time: Wills, Financial POAs and Medical POAs. This is called a 'Couples Package'. If you are building the Couples Package, then you don't get the option of a 2nd or 3rd primary attorney. In your Queensland POAs, for example, Mum just appoints Dad. And Dad just appoints Mum. There are no children.

This is because it is generally unpalatable to have the children involved in your affairs while you can look after each other. (However, if you are unhappy with this in your 'Couples Package', let us know and we will send you vouchers to build POAs separately, for free. That way you, can have not just Dad as the attorney, but you can have up to two additional people. These can be additional primary attorneys of equal rank. So you can appoint Dad and two children as your primary attorneys.

## Single Bundle or standalone POA

If you are building this POA as a standalone document, or you are building a 'Singles Package', you can appoint three attorneys comprised of primary and substitute attorneys for your QLD POA. For example, you can appoint your spouse and up to two children to hold your Power of Attorney. But the children have the same power as your spouse.

## Does my Power of Attorney have to be lodged or registered anywhere?

There is no lodgement required. It is valid once it is signed.

## Does the Power of Attorney need to be stamped?

Your POA is not dutiable.

## Get a Doctor's Certificate to say you are of sound mind

1. You must have full legal capacity to sign a legal document such as a POA or Will.



Also, your attorneys must be able to prove you were of sound mind when you signed the POA.

Ask your doctor to give you a note to say you are of sound mind. Keep the doctor's note with the POA. (Do not staple the doctor's note to the POA). Without a doctor's note your POA may not be valid. Doctors usually have their preferred wording, or they can use:

I have examined my patient, Steven Galanos. I am satisfied my patient has full mental capacity to sign legal documents.

You can get the doctor's note either before or after you sign the POA. Usually, you do not need to get the note on the day that you signed the POA.

## Making copies

Don't let the original POA out of your hands. Ask the bank (or whoever needs it) to take a copy. The bank can then "certify" (confirm it is a true copy) the POA and keep the copy on the bank's file.

### Can the 'attorney' override my wishes?

By law the QLD Financial POA can only be used for your best interests. It cannot be used to benefit anyone else. It is in place to protect you. If you lose confidence in your 'attorney' then you need to revoke the POA. You can do this while you remain of sound mind.

### Can I revoke a Power of Attorney?

While you are of sound mind, you can revoke a QLD Financial POA at any time. If you are of unsound mind then, obviously, you can't make any such decisions.

Your document is revoked at death. (Conversely, your Will only takes effect at death.) The Court can also revoke a POA.

#### How do I revoke the Power of Attorney?

Telephone us if you wish to revoke the Power of Attorney.

#### What happens if I separate, divorce or get married?

Telephone us if your status changes.

#### Who can witness my POA?

Your witness must be present in the room when you sign your POA. The steps are:

- Find:
  - a justice of the peace;
  - a commissioner for declarations;
  - a notary public; or
  - an Australian lawyer.
- 6. Your attorneys leave the room.
- Get your witness and yourself in a room with at least 2 identical blue pens. Lock all the doors so that neither of you leave the room. If you or your witness leaves the room during the signing process, tear up the POA and print out another copy of the POA and start the POA signing process again.



- If you or your witness needs reading glasses, then don't sign the POA until you or your witness puts on those glasses.
- 9. With a blue pen, sign your POAs. After you have signed your POA, your witness (WITH THE SAME BLUE PEN) signs the POA. If you signed with different coloured pens (e.g. a dark blue and a light blue), tear up the POAs. Print out new POAs and start the process again.
- 10. Date the POA the date it is signed.
- If you have issues reading, writing or understanding English, let me know. An interpreter or additional wording may be required.

## How do I remove a section?

For every section that you do not want to include, please mark the document as follows:

Terms and instruct	ions (notifications	s for financial matters)		
If you have appointed one or more attorney(s) for financial matters, you can nominate one or more people who your attorney(s) must provide information to. Attorney(s) can be required to provide this	Who to notify My attorney(s) for fina power for financial ma me (the principa) my other current the nominated pe	0 attorney(s)	person(s) when	exercising
information on request or at regular times	Full name			
(e.g. on an annual or quarterly basis). Refer to section 3, pages 13–14 of Form 9	Address	Suburb	Stat	Postcode
- Enduring power of attorney explanatory	Phone number	00000	1	
guide.	Email	/	/	
you do not want to complete it. If you do complete this part cross out any space in the box that you do not use.	Attach any additional ( What to notify	e to include additional nominates perso pages to this form and tick the box to indi- ancial matters must provide the followin	cate that extra pag	
	above:      written notice that my attoments) intend to begin exercising power for financial matters under this enduring power of attorney before exercising the power for the first time.      all financial records and accounts      records relating to transactions above a nominated amount: \$      (You must specifi an amount here if you select this option)      records and accounts for all assets including property, investments and vehicles      summaries of income, expenditure and assets      copies of financial management plans and financial advice obtained      other: (Provide details)			
~				

Please ensure that the crossed-out information is initialled by you and your witness.

## How do the persons I nominate use the Power of Attorney?

Here are some examples:

Example 1 - Using your bank account: The persons you appoint walk into the bank and present to the bank clerk your Savings Account book and an original POA. The bank clerk stares blankly at them. The bank clerk goes to see the bank manager. The bank



manager explains to the bank clerk that those persons "now stand in your shoes". They can do whatever you could do with the bank account. The bank manager asks to take a copy of the POA for future reference. The bank manager tries to keep the original POA, but the persons you nominate decline and they get back the original POA. The transaction on the bank account takes place.

Example 2 – Signing your legal documents: You have asked the persons that you nominated to sign a lease agreement as you are on holidays overseas, and email is unavailable. They contact the landlord and tell the landlord that there is a POA. They tell the landlord that they are signing the lease on your behalf. They sign in their usual signature area and hand write under the signature "signed as attorney for [your name] under a POA dated ## Month, year". You are now bound to the lease. The landlord may photocopy the POA to attach to the lease.

This now concludes the matter. Thank you for your instructions.

Yours sincerely,

Brett Davies

Adj Professor, Dr Brett Davies, CTA, AIAMA, BJuris, LLB, LLM, MBA, SJD National Taxation Partner LEGAL CONSOLIDATED BARRISTERS & SOLICITORS

This is a sample of the document you are building on our law firm's website.

Depending how you answer the questions the document and our letter may be different.

We have a 100% money back guarantee. For any reason you can return the document to us for a full refund.

Dr Brett Davies Partner Legal Consolidated Barristers & Solicitors



## Who can witness a Queensland Enduring Power of Attorney?

One eligible witness is required. Your eligible witness must:

- 12. Be 18 years of age or older, and
- Meet the requirements pursuant to section 31 of the of the Powers of Attorney Act 1998 (Qld). People who meet this statutory requirement include:
  - a justice of the peace;
  - a commissioner for declarations;
  - a notary public;
  - an Australian lawyer

A witness who does not fall into these categories is NOT an eligible witness. The witness cannot include (but is not limited to) the following people:

- · The person signing the document for the principal
- An attorney of the principal
- A relation of the principal
- · A relation of an attorney of the principal
- A paid carer in the past three years (for a document giving power for a personal matter)
- A health provider of the principal

## Build the legal document at

https://www.legalconsolidated.com.au/ medical-power-of-attorney-intro/ – telephone us. We can help you answer the questions.



Head Office 39 Stirling Highway Nedlands WA 6009

T: 1800 141 612

legalconsolidated.com.au

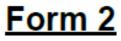
On our law firm's website, you:

- 1. Retain legal professional privilege
- 2. Receive legal advice
- 3. Get a signed letter on our law firm's letterhead with the legal document
- 4. We take responsibility for the legal document

Only a law firm provides the above. We also offer a 100% money back guarantee on every document you build.

Adj Professor, Dr Brett Davies- Partner

Enduring Power of Attorney – Queensland (Medical Power of Attorney) Steven Galanos



For patient record purposes, health services can affix identification label here

Powers of Attorney Act 1998 (section 44(1))

Version 4: approved for use from 30 November 2020.

# Enduring power of attorney —short form

## (Queensland)

This form allows you to appoint someone you trust (an 'attorney') to make decisions for you during your lifetime. Use this form to appoint:

- » attorney(s) for personal (including health) matters only
- » attorney(s) for financial matters only
- » the same attorney(s) for both personal (including health) matters and financial matters.

Before you complete this form, read Form 9 – Enduring power of attorney explanatory guide, consider who you want to appoint and talk to them.

This is a legal document that can significantly affect your legal rights. It is recommended that you seek independent legal advice before completing this form.

Forms and explanatory guides are available at www.qld.gov.au/guardianship-planahead



## Is this the right form for you?

- Use Form 2 Enduring power of attorney short form (this form) to appoint:
  - » attorney(s) for personal (including health) matters only
  - » attorney(s) for financial matters only
  - » the same attorney(s) for both personal (including health) matters and financial matters.
- » Use Form 3 Enduring power of attorney long form to appoint different attorneys for personal (including health) matters and for financial matters.

## What is an enduring power of attorney?

Your enduring power of attorney allows you to appoint someone you trust to make decisions for you during your lifetime. The person you appoint is called your 'attorney'. Your attorney does not have to be a lawyer. As the person who is making this enduring power of attorney, you are referred to as the 'principal'.

## What types of decisions can your attorney make for you?

Your attorney can make decisions about:

» personal (including health) matters

Personal matters relate to personal or lifestyle decisions. This includes decisions about support s whom you live, health care and legal matters that do not relate to your financial or property mat

» financial matters

Financial matters relate to your financial or property affairs including paying expenses, making in carrying on a business.

## Important information about your enduring power of attorney

- » You can decide when your attorney(s)' power to make decisions for financial matters begins. Your attorney(s)' power to make decisions for personal matters operates during times when you do not have capacity to make decisions about those matters.
- » During those times your attorney(s) will have full powers to make decisions unless you set terms or provide instructions in this form.
- » This form can only be completed by an adult who has capacity to make an enduring power of attorney. This means you must fully understand the nature and effect of this document and the powers it gives. You must be making this document freely and voluntarily, not due to pressure from someone else.
- » You must sign this form in the presence of an eligible witness (a justice of the peace (JP), commissioner for declarations, lawyer or notary public).
- » If an interpreter is required to interpret or translate this document, they should complete Form 7 Interpreter's/translator's statement.

What to do with this enduring power of attorney once complete:

- » keep the original in a safe place
- » give a certified copy to your attorney(s), doctor, other health provider(s), bank or lawyer
- » notify your close family and friends that you have made an enduring power of attorney and where to find the document
- » if your attorney(s) wish to deal with land in Queensland on your behalf, your enduring power of attorney must first be registered with the Queensland Titles Registry by lodging a <u>Form 16 – Request to register power of attorney</u>, together with a single-sided certified copy of the enduring power of attorney.

Who looks after you, when you can't? The government, retirement home or doctors? Should they control your body? Do you trust your family more? If so make an Australian Medical POA.

## SECTION 1: YOUR PERSONAL DETAILS

You must fill in your full name and address,	Full Name: Steven Galanos		
Refer to section 1, page	Address: 3 Walnut Drive		
6 of Form 9 – Enduring power of attorney	Suburb: Elanora	State: QLD	Postcode: 4221
explanatory guide.	Phone number:		
	Email:		

## SECTION 2: YOUR VIEWS, WISHES AND PREFERENCES

Your attorney(s) must consider your views, wishes and preferences when making decisions for you but these are not instructions to your attorney(s).

Section 2 allows you to provide information about yourself, including what is most important to you in life now and into the future.

Refer to section 2, Form 9 — Enduring power of attorney explanatory guide

Cross out this section if you do not want to complete it. If you do complete this section cross out any space in the box that you do not use. (e.g. your views about where you would prefer to live, your other views, wishes and preferences you would like your at

This is what I want my attorney(s) to know about me when making decisions for me:

I authorise my attorney(s) to make decisions on my t concerning me, to the most appropriate and highest

I expect that these decisions will be made in my best they be fair and transparent. The Guardianship POA allows you to appoint loved ones. If you lose mental capacity then they decide your:

- personal lifestyle
- where you live
- medical treatment

But only if you can't make decisions yourself.

## SECTION 3: YOUR ATTORNEY(S)

This section allows you to appoint one or more attorneys to make decisions for you. You can also choose the types of decisions your attorney(s) can make and how they make these decisions (e.g. jointly, severally or by a majority).

There is no limit on the number of attorneys you can appoint, except that you can only appoint a maximum of four joint attorneys for a matter (i.e. you can only appoint a maximum of four people who must agree on all decisions). You can set terms on their decision-making powers or provide instructions on how they exercise their powers.

## WHO ARE YOU APPOINTING AS YOUR ATTORNEY(S)?

You must fill in the name and address of your attorney(s).

I appoint the person(s) listed below as my attorney(s): (in no p

State: QLD

Postcode: 4

You can appoint one or more attorneys.

Your attorney(s) must:

- » have capacity to make decisions for the matter they are being appointed for
- » be 18 years or older
- » not be a service provider for a residential service if you are a resident there
- » for a financial matter, not be bankrupt or taking advantage of the laws of bankruptcy
- » not be your paid carer in the previous three years or your health provider.

Note: a paid carer is someone who is paid a fee or wage to care for a person but not someone receiving a carer's pension or benefit.

Refer to section 3, Form 9 - Enduring power of attorney explanatory guide.

Full Name: George Demopoulos

Address: 10 Goorong Place

Suburb: Sunnybank Hills

Phone number:

Email:

Our power of guardianship protects for the rest of your life:

- you and the • attorneys you appoint are protected by our law firm
- read the hints, watch the training videos and speak with us as you build the lifestyle Power of Attorney

## WHAT DECISIONS CAN YOUR ATTORNEY(S) MAKE?

You must complete this part.

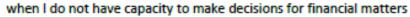
	l aut	horise my attorney(s) to exercise power for:		
Use Form 2 — Enduring power of attorney — short form (this form) to appoint: » attorney(s) for personal (including health) matters only » attorney(s) for financial matters only » the same attorney(s) for both personal matters and financial matters.		personal (including health) matters only Personal matters relate to personal or lifestyl decisions about support services, where and care and legal matters that do not relate to y matters.	1	unlimited number of updates for the rest of your life for the lifestyle Power of Attorney for the rest of your life telephone the law firm anytime
To appoint an attorney(s) for personal (including health) matters and a different attorney(s) for financial matters you should use <u>Form 3</u> <u>— Enduring power of attorney</u> <u>— long form.</u> Refer to section 3, page 9 of <u>Form 9 — Enduring power of</u> <u>attorney explanatory guide</u>	OR	financial matters only Financial matters relate to your financial or p paying expenses, making investments, selling business. personal (including health) matters and final	•	for help using lifestyle Power of Attorney. your attorneys telephone us for help using lifestyle Power of Attorney

## WHEN DOES YOUR ATTORNEY(S)' POWER BEGIN FOR FINANCIAL MATTERS?

Your attorney(s)' power to make decisions for personal matters begins if and when	-	ı do not complete this part, yo t financial matters begins imn
you do not have capacity to make decisions.	l auti	horise my attorney(s) to exerc
If a person is unsure whether	(Tick a	ne box only)
you have capacity, they can seek a report from a medical	$\boxtimes$	when I do not have capacity t
practitioner or a declaration from the Queensland Civil and Administrative Tribunal	OR	
(QCAT) or the Supreme Court.		immediately
Refer to page 4 of <u>Form 9 –</u> Enduring power of attorney	OR	
explanatory guide explanatory guide and the Queensland Capacity		at this time, or in this circums (You must specify the time, circums)
Assessment Guidelines 2020		
for information about capacity to make a decision for a matter.	Not	Applicable.
Refer to section 3, page 9 of <u>Form 9 – Enduring power of</u> <u>attorney explanatory guide</u> for information about when your attorney(s)' power for financial		
matters will begin.		

our attorney(s)' powers to make decisions nediately.

ise power for financial matters:



stance, or on this occasion: tance or occasion)

## HOW MUST YOUR ATTORNEYS MAKE DECISIONS?

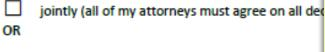
Only complete this part if you are appointing more than one attorney.

Refer to section 3, <u>page 8 of</u> <u>Form 9 — Enduring power of</u> <u>attorney explanatory guide for</u> <u>information</u> about how many attorneys you can appoint.

Refer to section 3, pages 10-11 of Form 9 – Enduring power of attorney explanatory guide for information about the options for choosing how your attorneys must make decisions (e.g. jointly, severally, by a majority, successively or alternatively). If you do not complete this part, your attorneys must make decisions jointly.

#### I authorise my attorneys to make decisions:

(Tick one box only)



- severally (any one of my attorneys may decide) OR
  - by a majority (more than half of my attorneys m decisions)

OR

 other: (e.g. jointly and severally, or appointing a alternative attorney)

(If you choose 'other', please specify how you want your attorneys

- your POA Guardianship is on a monitoring service, if the POA or legislation change we notify you immediately
- the POA comes with a letter on how to sign and use the medical POA

## TERMS AND INSTRUCTIONS FOR YOUR ATTORNEY(S)

This part allows you to provide terms and instructions for your attorney(s). You can provide:

- » general terms and instructions
- » terms and instructions about who your attorney(s) must notify when exercising a power for personal (including health) matters

» terms and instructions about who your attorney(s) must notify when exercising a power for financial matters.

#### Terms and instructions (general terms and instructions)

Only complete this part if you want to set terms on the exercise of powers by your attorney(s) or provide instructions to your attorney(s) about the exercise of their powers.

Refer to section 3, page <u>12 of Form</u> <u>9 — Enduring power of attorney</u> <u>explanatory guide</u> about terms and instructions (general terms and instructions).

Refer to page 12 of Form 9 – Enduring power of attorney explanatory guide attorney explanatory guide about conflict transactions (e.g. if you are appointing your spouse as your attorney).

Cross out this part if you do not want to complete it. If you do complete this part cross out any space in the box that you do not use. Write the terms and instructions for your attorney(s) here:

I authorise my attorney(s) to make decisions on my behalf in all actions concerning me, to the most appropriate and highest standard.

I expect that these decisions will be made in my best interest at all times, and that they be fair and transparent.

## Terms and instructions (notifications for personal (including health) matters)

If you have appointed one or more attorney(s) for personal (including health) matters, you can nominate one or more people who your attorney(s) must provide information to.

Refer to section 3, pages 12-13 of Form 9 – Enduring power of attorney explanatory guide.

Cross out this part if you do not want to complete it. If you do complete this part cross out any space in the box that you do not use.

## Who to notify

My attorney(s) for personal (including health) matters must notify the following person(s) when exercising power for personal (including health) matters in writing:

State

me (the principal)

urrent attorney(s	] my other
-------------------	------------

the nominated person below
Full Name:
Address:
Suburb:
Phone number:

Email:

I need more space to include additional nor

Attach any additional pages to this form and tick the box to indicate

## What to notify

My attorney(s) for personal (including health) matter. the person(s) nominated above:

- written notice that my attorney(s) intend to be personal matter (including a health matter) und attorney before exercising the power for the fir
- other information: (Provide details about the information) including how often your attorney(s) must provide the information of the information of the information of the information.

Included in the cost of your Power of Attorney is free advice for your attorneys. Your attorneys are not alone:

- there is information about how to use the POA in our covering letter. The letter comes with the POA.
- our law firm helps them and shows them how to use the POA. We are always available to them.

Page 7 | ENDURING POWER OF ATTORNEY - SHORT FORM | Version 4: approved for use from 30 November 2020.

## Terms and instructions (notifications for financial matters)

If you have appointed one or more attorney(s) for financial matters, you can nominate one or more people who your attorney(s) must provide information to.

Attorney(s) can be required to provide this information on request or at regular times (e.g. on an annual or quarterly basis).

Refer to section 3, pages 13-14 of Form 9 – Enduring power of attorney explanatory guide— Enduring power of attorney explanatory guide.

Cross out this part if you do not want to complete it. If you do complete this part cross out any space in the box that you do not use.

## Who to notify

My attorney(s) for financial matters must notify the following person(s) when exercising power for financial matters in writing:

State:

\_\_\_\_ me (the principal)

my other current attorney(s)

the nominated person below

End	I N	2 00	0.
T UI		dIII	Ξ.

Address:

Suburb: Phone number:

Email:

I need more space to include additional nomin Attach any additional pages to this form and tick the box to indicate that

## What to notify

My attorney(s) for financial matters must provide the fol nominated above:

- written notice that my attorney(s) intend to begin a personal matter (including a health matter) under t attorney before exercising the power for the first ti
  - all financial records and accounts
  - records relating to transactions above a nominated (you must specify an amount here if you select this

records and accounts for all assets including proper

- summaries of income, expenditure and assets
- copies of financial management plans and financial

An enduring guardian makes decisions about:

Postcode:

- where you live, whether permanently or temporarily
- who you live with
- whether you work
- consent to medical
  & dental treatment
- protecting life or 'flicking the switch when in a vegetable like state'

other information: (Provide details about the information that must be provided including how often your attorney(s) must provide the information)

## When to notify

My attorney(s) must be given the information: (Tick one or mor of the boxes below)

on request at any time by the nominated person

on a regular timeframe: (State the timeframe, e.g. annually on 1 July of each year or quarterly starting on 1 July)

other: (provide details)

## SECTION 4: DECLARATIONS AND SIGNATURES

## PRINCIPAL'S SIGNATURE

As the principal, you must sign this part in front of an eligible witness.

Refer to section 4, pages 15-16 of Form 9 - Enduring power of attorney explanatory guide-Enduring power of attorney explanatory guide and the Queensland Capacity Assessment Guidelines 2020.

An eligible witness must be a:

- » justice of the peace (JP)
- » commissioner for declarations
- » notary public
- » lawyer.

The witness must not be:

» the person signing for you

» your attorney (e.g. under an enduring power of attorney or advance health directive)

» related to you or your attorney

» a paid carer or health provider for you (i.e. your health provider).

#### By signing this document, I confirm that:

» I am making this enduring power of attorney freely and voluntarily.

#### AND

- » I understand the nature and effect of this enduring power of attorney, including:
  - » that I may specify or limit my attorney(s)' power and instruct my attorney(s) about the exercise of the power
  - » when the power given to my attorney(s) begins
  - » that once the power for a matter begins, my attorney power to make decisions about the matter, subject to a included in this enduring power of attorney
  - » that I may revoke this enduring power of attorney at an making another enduring power of attorney giving the
  - » that the power I am giving to my attorney(s) continues capacity to make decisions about the matter
  - » that if I am not capable of revoking the enduring power to effectively oversee the use of the power given to my document.

Obviously, if you are of sound mind then you make these decisions yourself. The Medical Treatment Decision Maker only starts doing the job when you are of unsound mind.

#### ONLY SIGN THIS PART IN FRONT OF AN ELIGIBLE WITNESS

Principal's signature:	Da

ite:

Date:

Witness's signature: (Witness must also sign page 10)

## Person signing for the principal

If you are physically unable to sign this form, another person who is eligible must sign the form for you.

Refer to section 4, page 16 of Form 9 - Enduring power of attorney explanatory guide

3	» the principal instructed me to sign this document
3	» I am 18 years or older
2	I am not a witness for this enduring power of attorney
3	I am not an attorney of the principal.
	Name of the person signing for the principal:
	Address:
	Suburb: State:

By signing this document, I confirm that:

Phone number:

Email:

#### ONLY SIGN THIS PART IN FRONT OF THE PRINCIPAL AND AN ELIGIBLE WITNESS

#### Person signing for

the principal signs here:

Date:

Postcode:

Witness's signature:	
(Witness must also sign	page 10)

## WITNESS CERTIFICATE

This part must be filled in and signed by an eligible witness at the same time that you sign the enduring power of	By signing this document, I certify that: (Tick on box only)	
attorney.	the principal signed this enduring power of attorney	in my presence
INFORMATION FOR THE WITNESS	OR	
As a witness you are not simply	in my presence, the principal instructed another per	Eucon wood at ac to
witnessing the principal's	power of attorney for the principal, and that person	
signature.	and in the presence of the principal.	your Medical Power
You must also be satisfied that the principal appears to have capacity to make the enduring	AND	of Attorney You can
	» I am a:	update your
power of attorney.	(Tick one box only)	Medical POA for
Refer to section 4, page 16 and page 20 of <u>Form 9 – Enduring</u> power of attorney explanatory guide explanatory guide and	justice of the peace (JP)	free. You can
		update your lifesytle
	commissioner for declarations	POA as often as you
the Queensland Capacity		wish for free.
Assessment Guidelines 2020.	lawyer	
	notary public.	
	» I am not:	
	» the person signing the document for the principal	
	» an attorney of the principal	
	» a relation of the principal or relation of an attorney of the principal	
	» if this enduring power of attorney appoints an attorney for personal (including health) matters, a paid carer or health provider of the principal.	
	» At the time of making this enduring power of attorney the principal appears to me to have the capacity to make the enduring power of attorney. The principal appears to:	
	» understand the nature and effect of this enduring power of attorney	
	» be capable of making the enduring power of attorney freely and voluntarily.	
	This document (including any additional pages) has pages.	
	<b>.</b>	late:
	(Witness must also sign page 9)	

Witness's name:

If an interpreter assisted in the preparation of this document or if an interpreter is present when this document is witnessed, complete Form 7 – Interpreter's/translator's statement at www.publications.qld.gov.au

## SECTION 5: ATTORNEY(S)' ACCEPTANCE

Your attorney(s) must sign this section of the original form after you and the witness have signed section 4.

It does not matter which order your attorney(s) sign this section.

INFORMATION FOR ATTORNEYS

An attorney has important duties and obligations.

Refer to pages 21–24 'Information for Attorneys' in Form 9 – Enduring power of attorney explanatory guide attorney explanatory guide.

Note: a paid carer is someone who is paid a fee or wage to care for a person but not someone receiving a carer's pension or benefit. In signing this enduring power of attorney I accept the appointment in accordance with the terms of this enduring power of attorney and confirm that:

» I have read this enduring power of attorney and I understand that I must make decisions and exercise power in accordance with this enduring power of attorney, the Powers of Attorney Act 1998 and the Guardianship and Administration Act 2000.

l understand:

- » in exercising my powers I must apply the general principles for healthcare matters, the health care principles under the <u>1998</u> and the <u>Guardianship and Administration Act 2000</u>
- » the obligations of an attorney under an enduring power of a consequences of failing to comply with those obligations.
- » I declare that:
- » I have capacity for the matter that I am appointed for
- » I am 18 years or older
- » I am not a paid carer for the principal and have not been a principal within the previous three (3) years
- » I am not a health provider for the principal
- » I am not a service provider for a residential service where the
- » if I am appointed for financial matters, I am not bankrupt or taking advantage of the laws of bankruptcy as a debtor under the Bankruptcy Act 1966 (Cwith) or a similar law of a foreign jurisdiction.

Signature:

Full name: George Demopoulos

Date:

After you build your POA, you print off two copies. You sign both copies. Both copies are originals. There is no legal requirement to hand over one of your original POAs to any of your attorneys. You may, however, wish to do so.

## SECTION 6: WHAT TO DO WITH YOUR COMPLETED ENDURING POWER OF ATTORNEY

You are not required to register this enduring power of attorney anywhere.

You should:

- » keep the original in a safe place
- » give a certified copy to your attorney(s), doctor, other health provider(s), bank or lawyer
- » if your attorney(s) wish to deal with land in Queensland on your behalf, register your enduring power of attorney with the Queensland Titles Registry by lodging Form 16 – Request to register power of attorney together with a single-sided certified copy of the enduring power of attorney
- » notify your close family and friends that you have made an enduring power of attorney and where to find the document
- » review your enduring power of attorney if your personal circumstances change.

Refer to 'Further information' on pages 18–19 of Form 9 — Enduring power of attorney explanatory guide for how to make a certified copy.

## My Health Record

If you wish your document to be in My Health Record you can upload it via the My Health Record website at <u>www.myhealthrecord.gov.au</u>. Your document will be valid regardless of whether it is uploaded.

## Office of Advance Care Planning

You are able to have your enduring po this, send a copy of your document to authorised clinicians involved in your Advance Care Planning at acp@health

You can build this document here:

be easily available to an be sent to the Office of or fax 1300 008 227.

electronic record. To do

https://www.legalconsolidated.com.au/ medical\_power\_of\_attorney\_intro/